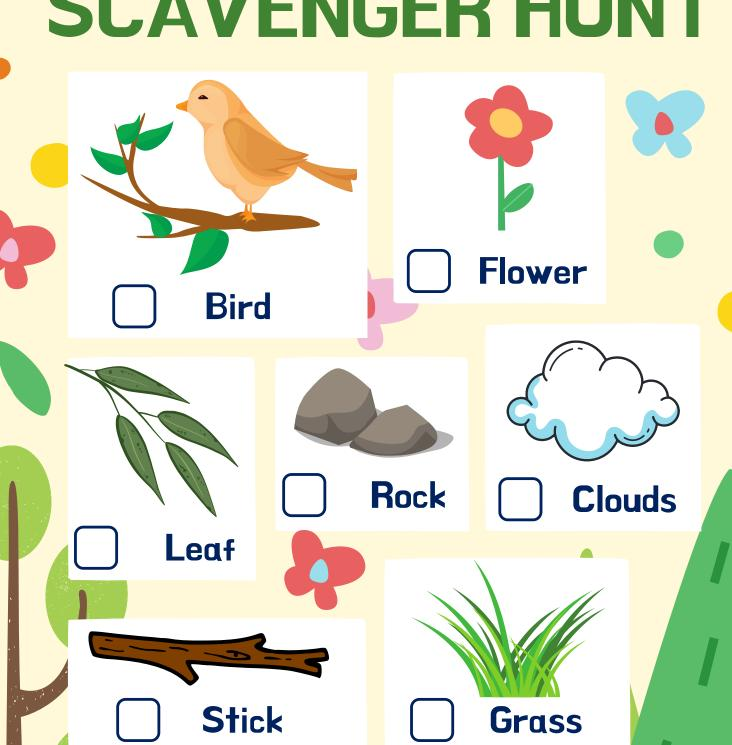


## BACKYARD SCAVENGER HUNT



Name: Date:



### PLAYDOUGH



### **Ingredients**

1/2 Cup Oil

### 2 Cups Flour


Food Colouring

### **Instructions**

- 1. Add oil to flour and mix thoroughly
- 2. Add a few drops of food colouring to water and mix through enough to make soft, coloured dough
- 3. Play! Create with your hands, roll it out, cut out shapes & have fun!

### **Gingerbread Man**

Instructions: Decorate the Gingerbread Man



### HOMEMADE CHALK PAINT

Ingredients	1/2 Cup Water
1/2 Cup Cornflour	Food Colouring

#### Instructions

- 1. Mix the cornflour and water together in a bowl
- 2. Divide the mixture into amounts of how many colours you want to make
- 3. Add food colouring to each divided mixture
- 4. Create a masterpiece using a paintbrush or sponge.







Light



## INDOOR SCAVENGER HUNT








Chair










Using a pencil to follow the lines to match the Cones with their ice creams

# Dinosaup Coloring





Ingredients	2 Tablespoons Salt
2 Cups Flour	2 1/2 Cups Cold Water
Food Colouring	2 Cups Hot Water

#### Instructions

- 1. Mix two cups of flour with 2 tablespoons of salt
- 2. Add two and a half cups of cold water and beat the mixture until it's smooth
- 3. Slowly add 2 cups of hot water and boil until the mixture is clear
- 4. Divide the mixture, putting it in different containers egg cartons are great for this. Add different colours of food colouring.

### PUZZLE TIME

### PRINT, CUT & START PUZZLING

